# **RESEARCH ARTICLE**



**Open Access** 

# Randomized trial of tofacitinib in active ulcerative colitis: analysis of efficacy based on patient-reported outcomes

Julián Panés<sup>1\*</sup>, Chinyu Su<sup>2</sup>, Andrew G Bushmakin<sup>3</sup>, Joseph C Cappelleri<sup>3</sup>, Carla Mamolo<sup>3</sup> and Paul Healey<sup>3</sup>

# Abstract

**Background:** Tofacitinib, a novel, oral Janus kinase inhibitor, demonstrated a dose-dependent efficacy for induction of clinical response and remission in patients with active ulcerative colitis (UC). The objective of the current study was to determine the effect of tofacitinib on patient-reported outcomes (PROs).

**Methods:** Eligible patients (≥18 years of age) with a diagnosis of active UC (total Mayo score of 6-12 points and moderately-to-severely active disease on sigmoidoscopy) were randomized in a 2:2:2:3:3 ratio to receive oral tofacitinib 0.5 mg, 3 mg, 10 mg, or 15 mg, or placebo twice daily (BID) for 8 weeks. PROs were assessed by the Inflammatory Bowel Disease Questionnaire (IBDQ) and the Inflammatory Bowel Disease Patient-Reported Treatment Impact (IBD PRTI) survey.

**Results:** At Week 8, mean IBDQ total scores had improved relative to baseline across all five treatment groups (baseline range 123.2-134.5; Week 8 range 149.6-175.4). Improvement from baseline was significantly greater (P = 0.001) for tofacitinib 15 mg BID versus placebo. For tofacitinib 15 mg BID, most patients reported satisfaction or extreme satisfaction, definite preference for tofacitinib, and definite willingness to use tofacitinib again on the IBD PRTI at week 8. Patients achieving endoscopic remission (Mayo endoscopy score of 0) had significantly higher IBDQ scores and favorable PRTI scores than those not achieving endoscopic remission.

**Conclusions:** Short-term treatment with tofacitinib BID was associated with dose-dependent improvement in health-related quality of life and patient preferences for tofacitinib. The results complement previously reported efficacy and safety data for the Phase II study. (NCT 00787202, November 6, 2008).

Keywords: Ulcerative colitis, Patient reported outcomes, Quality of life, Tofacitinib


# Background

In North America the highest annual incidence of UC is reported to be 19.2 per 100,000 person-years, in Europe 24.3, and 6.3 in Asia and the Middle East [1]. Current medical therapies for ulcerative colitis (UC) are only effective in a proportion of patients and for patients who fail to respond, surgery is often necessary. A study of Canadian patients with UC calculated approximately one-tenth of patients will have a colectomy within 10 years of diagnosis and one-sixth within 20 years of diagnosis [2].

Tofacitinib (CP-690,550) is a novel, oral small molecule Janus kinase (JAK) inhibitor that is being investigated for

\* Correspondence: JPANES@clinic.ub.es

<sup>&</sup>lt;sup>1</sup>Hospital Clínic de Barcelona. IDIBAPS, CIBERehd, Barcelona 08036, Spain Full list of author information is available at the end of the article



In an 8-week Phase II randomized controlled trial (RCT) in patients with moderately-to-severely active UC (clinical-trials.gov NCT00787202), treatment with tofacitinib was



© 2015 Panes et al.; licensee BioMed Central. This is an Open Access article distributed under the terms of the Creative Commons Attribution License (http://creativecommons.org/licenses/by/4.0), which permits unrestricted use, distribution, and reproduction in any medium, provided the original work is properly credited. The Creative Commons Public Domain Dedication waiver (http://creativecommons.org/publicdomain/zero/1.0/) applies to the data made available in this article, unless otherwise stated.

associated with a significant dose-dependent improvement in clinical response and clinical remission compared with placebo. Definitions of remission and response have been described previously [7].

Patient-reported outcomes (PROs) represent an integral and increasingly important aspect of drug development as a complementary measure of efficacy because they represent direct measures of patient-perceived benefit. The Inflammatory Bowel Disease Questionnaire (IBDQ) has been used in many trials and is generally accepted as providing valuable additional information regarding the efficacy of treatment for patients with UC. The outcome can be measured in absolute terms (e.g., severity of a symptom, sign, or state of the disease) or as a change from a previous measure. The Inflammatory Bowel Disease Patient-Reported Treatment Impact (IBD PRTI) survey asks about patient's overall satisfaction with their current treatment and overall willingness to initiate and continue the treatment versus their previous treatment.

To evaluate the effect of tofacitinib on health-related quality of life (HRQoL) and patient preferences for tofacitinib, we report for the first time a distinct set of PROs from the 8-week Phase II RCT. We further report on the relationship between the PROs of the IBDQ and the IBD PRTI. The relationship between these PROs and the Mayo score-based clinical and endoscopic outcomes were also analyzed.

# Methods

### Patients

Eligible patients were  $\geq$ 18 years of age and had a diagnosis of UC for  $\geq$ 3 months before study entry, had active disease defined by a Mayo score of 6-12 points (in which scores range from 0 to 12 with higher scores indicating more severe disease) [8], and moderately-to-severely active disease on sigmoidoscopy. Patients could receive oral mesalamine and/or oral corticosteroids at a stable dose of  $\leq$ 30 mg per day of prednisone equivalence. Exclusion criteria, permitted medications, and prohibited concomitant medications have previously been described [7].

# Study design

This 8-week, multicenter, Phase II RCT was conducted at 51 centers in 17 countries between January 2009 and September 2010. Patients were randomly assigned in a 2:2:2:3:3 ratio to receive oral tofacitinib at doses of 0.5 mg, 3 mg, 10 mg, or 15 mg, or placebo administered twice daily (BID). Patients were treated for 8 weeks and followed for a further 4 weeks. The randomization process and primary efficacy and safety evaluations have previously been described in full [7].

### **PRO** instruments

PROs were assessed by the IBDQ and the 3-item IBD PRTI (Version 2) survey. These PROs were pre-defined secondary efficacy measures in the study protocol. The IBDQ is a psychometrically validated instrument for measuring disease-specific HRQoL in patients with IBD, including UC [9]. The IBDQ comprises 32 items which are grouped into four domains: bowel function, emotional status, systemic symptoms, and social function. The four domains are scored as follows: bowel symptoms, 10 to 70; systemic symptoms, 5 to 35; emotional function, 12 to 84; and social function: 5 to 35. With 1 to 7 points for each item, the total score on this index ranges from 32 to 224, with higher scores indicating better HRQoL [10]. IBDQ response has been defined as an increase in IBDQ total score of  $\geq 16$  points from baseline, and remission has been defined as a total IBDQ score of  $\geq 170$  points [9]. The IBDQ was self-completed by patients at baseline (Day 1) and at Week 8.

The IBD PRTI survey (Additional file 1) comprises three individual questions concerning patient satisfaction with study treatment, patient preference for study drug over prior treatment (this question on subject preference for study medication is prefaced by a simple question about previous treatments for IBD in order to place the preference question into context), and patient willingness to reuse the study treatment again. Each of the three questions (the fourth question on previous treatment was for information only) was scored on a 5-point scale. Patients completed the survey at the end of the study (Week 8), or at early withdrawal from the study. The IBD PRTI is a measure for assessing patient satisfaction, patient preferences for study treatments, and willingness to use treatment again. The utility of assessing these concepts within clinical trials has been demonstrated by several authors [11-14].

### **Clinical evaluation**

As previously reported [7], disease activity of patients with UC was measured using the Mayo scoring system [8]. The full Mayo system consists of four subscores, each graded from 0 to 3 points, with higher scores indicating more severe disease. Total scores per patient range from 0 to 12 points. The four subscores are: stool frequency, rectal bleeding, findings of flexible sigmoidoscopy, and physician global assessment. Clinical response was defined as a decrease in Mayo score from baseline of  $\geq 3$  points and  $\geq$ 30%, with an accompanying decrease in the subscore for rectal bleeding of  $\geq 1$  point or an absolute subscore for rectal bleeding of 0 or 1. Clinical remission was defined as a total Mayo score of  $\leq 2$  points, with no individual subscore exceeding 1 point, and endoscopic remission was defined as a Mayo endoscopic subscore of 0. The partial Mayo score is a non-invasive outcome measure based on three of the four full Mayo subscores and lacks the

endoscopy findings subscore; therefore, it is based on a scale of 0 to 9.

During the trial, the total Mayo score was assessed at baseline and Week 8 and the partial Mayo score was assessed at baseline and Weeks 2, 4, and 8.

### Statistical analysis

### Pre-specified

The primary efficacy endpoint of the Phase II study was based on the total Mayo score clinical response at Week 8. The IBDQ, IBD PRTI, and partial Mayo score we report were pre-specified secondary efficacy analyses.

The analysis of clinical response and clinical remission at Week 8 was performed using a maximal efficacy ( $E_{max}$ ) model with treatment group as a factor and a term included for prior anti-tumor necrosis factor therapy. Patients with data missing for reasons other than insufficient response to therapy or an adverse event related to UC were excluded from the analysis. All IBDQ data for the four domains and total score were summarized by time post-dose for each dose. The Week 8 change from baseline for each dose was analyzed using an analysis of covariance that allowed for variation due to dose group and baseline value. The individual IBD PRTI items were scored separately. Missing IBDQ and IBD PRTI data were not replaced.

The full analysis set (FAS) was the primary analysis set for all efficacy analyses and included all randomized patients who had either withdrawn as a treatment failure or had completed at least 1 week of dosing and had at least one valid Mayo score during the active double-blind phase of the study. The intention-to-treat population analysis classified all patients with missing Week 8 data as nonresponders.

### Post-Hoc analyses

We performed a series of supplemental (post-hoc) calculations using all available data (by pooling all treatment groups) to evaluate relationships between the IBDQ, the Mayo scale (full and partial),the Mayo endoscopy subscore, and the IBD PRTI survey. No imputation of missing data was performed.

Relationships between the IBDQ and the Mayo scores were examined using a repeated measures longitudinal model [15,16]. The Mayo score was used as a continuous predictor in the modeling. By doing so, the linear relationship was effectively imposed between the outcome and predictor. In another series of models, considered as sensitivity analyses, the Mayo score was used as a categorical predictor. This approach did not impose any functional relationship between the predictor and outcome. If a linear or approximately linear relationship was realized between the IBDQ and the Mayo score, the Mayo score as a continuous predictor would be more sensitive and more easily interpretable. The relationship between the IBD PRTI score and the Mayo score at Week 8 was examined using a regression model. In one set of models, the Mayo score was a continuous predictor and in another set, the Mayo score was a categorical predictor.

Pearson correlations between IBDQ score and Mayo score, and between IBD PRTI and Mayo score, were calculated. A two-by-two contingency table on remission status is provided (Additional file 2).

### **Ethical considerations**

The study was performed in compliance with the Declaration of Helsinki and the International Conference on Harmonisation Good Clinical Practice Guidelines, and was approved by the Institutional Review Boards at each study center. All patients provided written informed consent. The full names of every Institutional review board that approved the study in each center is provided in Additional file 3.

# Results

# Demographics

Patient demographic and baseline disease characteristics have been described previously [7]. Briefly, a total of 195 patients were randomized and 194 received study drug: 48 patients in the placebo group and 31, 33, 33, and 49 in the tofacitinib groups received 0.5 mg, 3 mg, 10 mg, and 15 mg BID, respectively. A total of 157 of the 194 patients (80.9%) completed the study (Additional file 4). The one patient who did not receive the study drug (in the placebo group) was excluded from the analyses. The demographics and baseline disease characteristics of the five groups were similar, with only the proportion of patients using a glucocorticoid at baseline being significantly different (P < 0.05) across treatment groups [tofacitinib 0.5, 3, 10, and 15 mg BID; n = 11 (35%), 10 (30%), 19 (58%), 13 (27%), respectively, versus placebo, 13 (27%)].

### IBDQ

Mean IBDQ total scores (FAS, non-imputation population) at baseline were similar between treatment groups, ranging from 123.8 to 134.5 in the tofacitinib groups (123.2 in the placebo group). At Week 8, mean IBDQ total scores had improved (higher scores indicate better quality of life) across all treatment groups compared to baseline, ranging from 149.6-175.4 in the tofacitinib groups (151.3 in the placebo group) (Table 1). The adjusted mean change (improvement) from baseline was significantly greater (P = 0.001) at Week 8 for tofacitinib 15 mg BID versus placebo (Figure 1). A trend towards a dose-response was observed in the IBDQ scores.

Statistically significant (P < 0.05) improvements in mean change from baseline were observed across all four IBDQ domains, with the greatest improvements in patients in the tofacitinib 15 mg BID group (Table 1). A logistic

	Placebo (N = 48)	Tofacitinib BID				
		0.5 mg (N = 31)	3 mg (N = 33)	10 mg (N = 33)	15 mg (N = 49)	
IBDQ total score (SD)						
Baseline, n	47	31	30	31	48	
Mean	123.2 (29.5)	123.8 (34.5)	132.3 (33.6)	134.5 (32.5)	124.0 (34.9)	
Week 8, n	34	18	26	28	43	
Mean	151.3 (33.4)	149.6 (37.7)	166.6 (42.4)	160.5 (33.7)	175.4 (35.3)	
Mean change from baseline	27.8 (29.8)	27.7 (33.4)	30.3 (27.3)	30.4 (39.8)	50.7 (35.6)#	
Mean change from baseline in IBDQ domains (SD)						
Week 8, n	34	18	24	26	42	
Bowel function	9.15 (10.59)	11.06 (10.48)	11.46 (9.65)	13.19 (14.18)	18.96 (11.60)#	
Emotional status	9.49 (11.89)	6.33 (14.09)	9.21 (10.60)	7.88 (14.70)	16.48 (14.75)#	
Systemic symptoms	4.44 (5.86)	4.89 (5.81)	4.79 (4.62)	3.85 (6.39)	7.24 (5.88)#	
Social function	4.67 (6.49)	5.44 (7.45)	4.83 (5.72)	5.46 (6.96)	8.04 (7.07)#	
IBDQ response <sup>a</sup> /remission <sup>b</sup>						
Week 8, n	48	31	33	33	49	
Patients with Clinically meaningful IBDQ response, n (%)	20 (41.7)	12 (38.7)	14 (42.4)	16 (48.5)	37 (75.5)	
Logistic regression odds ratio <sup>a</sup> (95% Cl)	Referent	0.84 (0.33–2.13)	1.05 (0.42–2.60)	1.27 (0.52–3.11)	4.18* (1.75–10.02)	
Patients with IBDQ remission, n (%)	11 (22.9)	8 (25.8)	14 (42.4)	12 (36.4)	30 (61.2)	
Logistic odds ratio <sup>c</sup> (95% CI)	Referent	1.12 (0.39–3.23)	2.56 (0.96–6.80)	1.87 (0.70–4.99)	5.23** (2.14–12.75)	

# Table 1 IBDQ total scores (FAS), IBDQ domain score (FAS), and percentage of patients achieving clinically meaningful IBDQ response and remission (ITT)

Range of IBDQ total score = 32-224. Maximal domain score: Bowel function = 70; Emotional status = 84; Systemic symptoms = 35; Social function = 35.  $^{#}P < 0.05$  versus placebo (ANCOVA).

\*P = 0.001, \*\*P < 0.001: odds ratio versus placebo (logistic regression).

<sup>a</sup>Clinically meaningful IBDQ response =  $\geq$ 16 point improvement in total IBDQ score.

<sup>b</sup>IBDQ remission = total IBDQ score of  $\geq$ 170 at Week 8.

<sup>c</sup>versus placebo.

BID, twice daily; CI, confidence interval; FAS, full analysis set; IBDQ, Inflammatory Bowel Disease Questionnaire; ITT, intention-to-treat population where patients with missing Week 8 data were treated as non-responders; NA, not applicable.

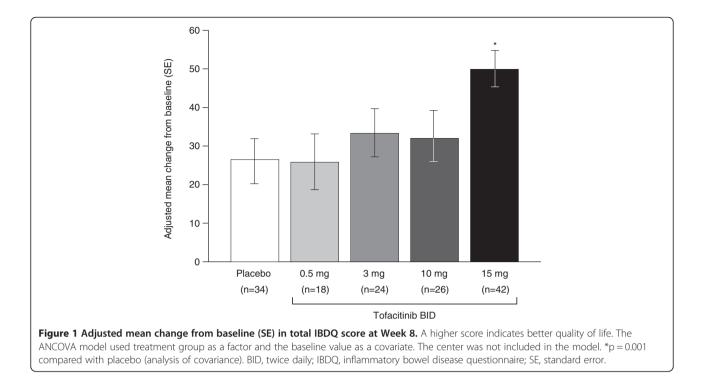
regression analysis showed an odds ratio of 4.18 (95% confidence interval [CI], 1.75–10.02) for patients receiving tofacitinib 15 mg BID to achieve a clinically meaningful IBDQ response ( $\geq$ 16-point improvement in total IBDQ score) at Week 8 versus placebo. Similarly, the odds ratio over the same time period for patients achieving IBDQ remission (total IBDQ score of  $\geq$ 170) was also statistically significant for tofacitinib 15 mg BID (5.23 [95% CI, 2.14–12.75]; *P* < 0.001) (Table 1).

# **IBD PRTI**

For each of the three component items of the IBD PRTI (patient global satisfaction, patient global preference, and patient willingness to use the drug again), dose-related improvements were observed that were greatest in patients receiving tofacitinib 15 mg BID (Table 2). IBD PRTI component frequency distributions at Week 8 also highlighted treatment-related preferences for tofacitinib such that, for tofacitinib 15 mg BID, the majority of patients reported satisfaction or extreme satisfaction, a definite preference for tofacitinib over previous treatments, and a definite willingness to use tofacitinib again (Figure 2).

# Correlation between PROs and Mayo score based outcomes

The correlations between the IBDQ total score versus the total Mayo score, the partial Mayo score, and the Mayo endoscopic subscore were all consistent, in the expected direction (with a lower Mayo score corresponding to a higher IBDQ score), and approximately linear (Figure 3A-C). A 1point change on the total Mayo score corresponded, on average, to a change of 8.0 (P < 0.0001) points on the IBDQ total score. The correlation at baseline was 0.33, and at Week 8, 0.62 (*P* < 0.0001) (Figure 3A). A 1-point change on the partial Mayo score corresponded, on average, to a change of 10.8 (P < 0.0001) points on the IBDQ total score. The correlation at baseline was 0.32, and at Week 8, 0.64 (P < 0.0001) (Figure 3B). Patients achieving endoscopic remission (Mayo endoscopy score of 0) had an IBDQ total score significantly higher (P < 0.0001) than patients without endoscopic remission. The differences in the IBDQ total scores between patients with, versus patients without, endoscopic remission were 45.7 when a linear relationship was imposed in modeling and 41.8 when the Mayo endoscopy score was used as a categorical predictor (Figure 3C).



Correlation at baseline was small (0.17), and at Week 8, moderate (0.46, P < 0.0001). . We found a significant correlation between the bowel domain subscore of IBDQ and the two domains of the Mayo score considered as PROs: stool frequency (r = -0.55, p < 0.0001), rectal bleeding score (r = -0.56, p < 0.0001), and the combined stool frequency and rectal bleeding score (r = -0.64, p < 0.0001) at week 8. The corresponding correlations at week 0 were smaller (r = 0.31. r = 0.27 and r = 0.39 respectively, all p < 0.001) due to the restricted range of data.

Furthermore, when the IBD PRTI components for all patients were modeled against the total Mayo score (Figure 4A-C), the partial Mayo score (Additional file 5), and the Mayo endoscopy subscore (Figure 5A-C) all correlations were consistent, in the right direction, and approximately linear. For the total Mayo score, a 1-point change corresponded to a mean change in Patient Preference

Assessment of 0.24 points (P < 0.0001), 0.26 points in Patient Satisfaction Assessment (P < 0.0001) and 0.24 points in Patient Willingness Assessment (P < 0.0001) if a model with imposed linear relationship between IBD PRTI item score and the total Mayo score is used. Correlation at Week 8 between the IBD PRTI item scores and the total Mayo score were moderate-to-high: 0.59 (P < 0.0001; Patient Preference Assessment), 0.70 (p < 0.0001; Patient Satisfaction Assessment), and 0.60 (p < 0.0001; Patient Willingness Assessment), (Figure 4A-C).

For partial Mayo score, a 1-point change corresponded to a mean change of: 0.31 points (P < 0.0001; patient preference assessment), 0.34 points (P < 0.0001; patient satisfaction assessment), and 0.32 points (P < 0.0001; patient willingness assessment) if a model with imposed linear relationship between the IBD PRTI item score and the partial Mayo score was used. Correlation at Week 8 between IBD PRTI item

IBD PRTI component score, mean (SE)	Placebo (n = 43)	Tofacitinib BID					
		0.5 mg (n = 29)	3 mg (n = 33)	10 mg (n = 31)	15 mg (n = 47)		
Patient global satisfaction <sup>a</sup>	3.2 (0.2)	3.2 (0.3)	3.5 (0.2)	3.7 (0.2)	4.3 (0.1)		
Patient global preference <sup>b</sup>	2.8 (0.2)	2.6 (0.3)	2.4 (0.2)	2.2 (0.2)	1.5 (0.1)		
Patient willingness to use drug again <sup>c</sup>	2.3 (0.2)	2.8 (0.3)	2.4 (0.2)	2.2 (0.2)	1.6 (0.1)		

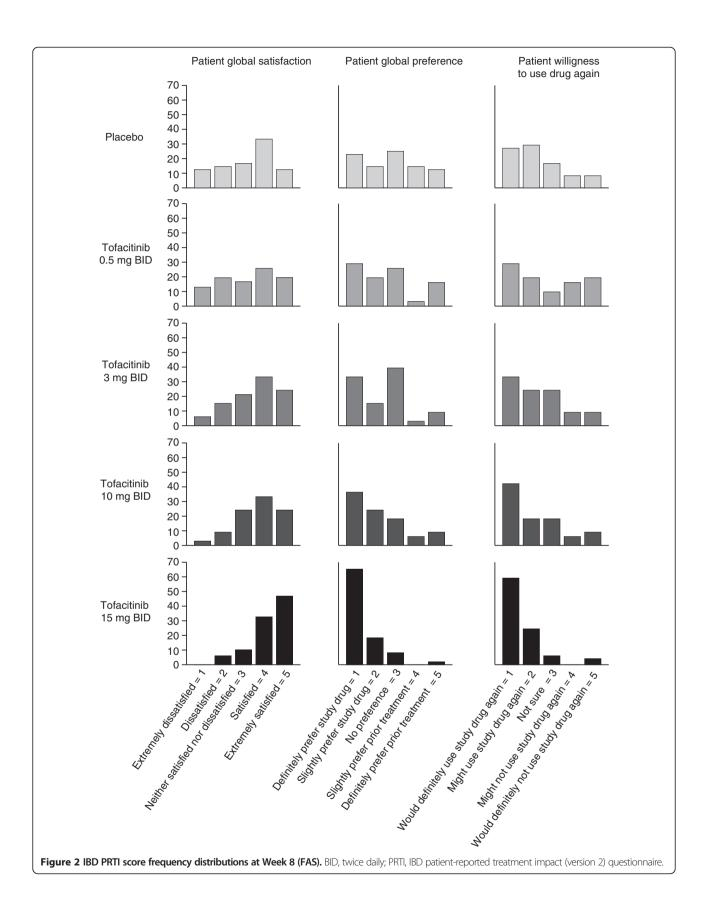
### Table 2 IBD PRTI scores at Week 8 (observed population)

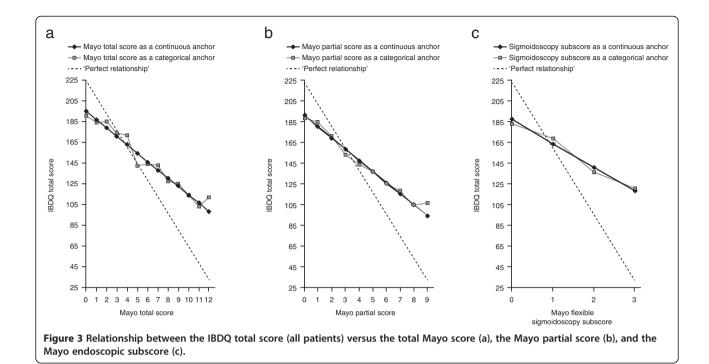
<sup>a</sup>Extremely dissatisfied with study drug = 1, Dissatisfied with study drug = 2, Neither satisfied nor dissatisfied with study drug = 3, Satisfied with study drug = 4, Extremely satisfied with study drug = 5.

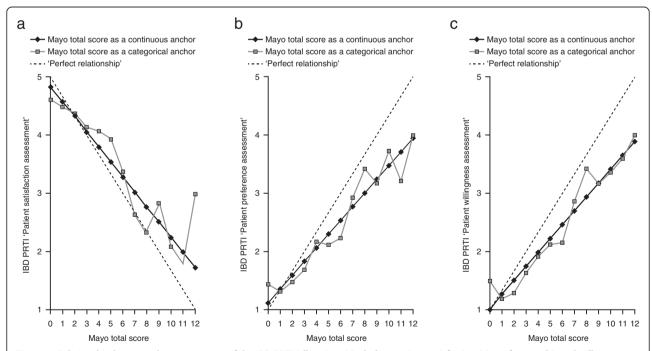
<sup>b</sup>Definitely prefer study drug over prior treatment = 1, Slightly prefer study drug = 2, No preference = 3, Slightly prefer prior treatment = 4, Definitely prefer prior treatment = 5.

<sup>c</sup>Would definitely use study drug again = 1, Might use study drug again = 2, Not sure = 3, Might not use study drug again = 4, Would definitely not use study drug again = 5.

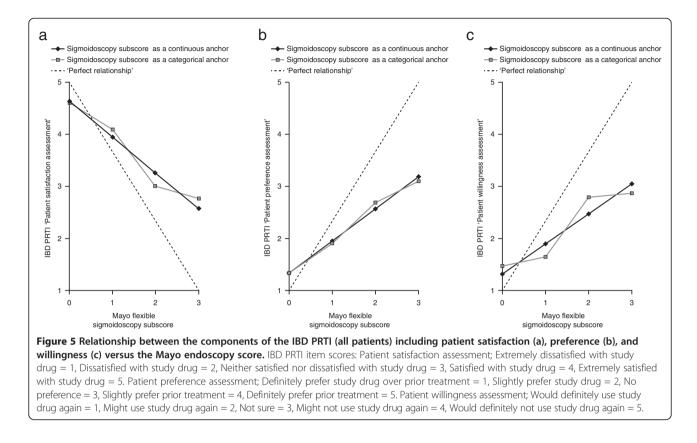
BID, twice daily; PRTI, IBD Patient-Reported Treatment Impact (Version 2) survey; SE, standard error.







**Figure 4** Relationship between the components of the IBD PRTI (all patients) including patient satisfaction (a), preference (b), and willingness (c) versus the total Mayo score. IBD PRTI item scores: Patient satisfaction assessment; Extremely dissatisfied with study drug = 1, Dissatisfied with study drug = 2, Neither satisfied nor dissatisfied with study drug = 3, Satisfied with study drug = 4, Extremely satisfied with study drug = 5. Patient preference assessment; Definitely prefer study drug over prior treatment = 1, Slightly prefer study drug = 2, No preference = 3, Slightly prefer prior treatment = 4, Definitely prefer prior treatment = 5. Patient willingness assessment; Would definitely use study drug again = 1, Might use study drug again = 2, Not sure = 3, Might not use study drug again = 4, Would definitely not use study drug again = 5.



scores and the partial Mayo were moderate to high: 0.58 (P < 0.0001; patient preference assessment), 0.69 (P < 0.0001; patient satisfaction assessment), and 0.60 (P < 0.0001; patient willingness assessment) (Additional file 5).

Patients achieving endoscopic remission (Mayo endoscopy score of 0) were significantly different from other patients (Mayo endoscopy score of 1, 2, or 3) on all IBD PRTI components. Those differences were: 1.2 points (P < 0.0001; Patient Preference Assessment), 1.4 points (P < 0.0001; Patient Satisfaction Assessment), and 1.2 points (P < 0.0001; Patient Willingness Assessment) if a model with imposed linear relationship between IBD PRTI item score and Mayo endoscopy score was used. If a model with Mayo endoscopy score as a categorical predictor was used, those differences were: 1.2 points (P < 0.0001; Patient Preference Assessment), 1.3 points (P < 0.0001; Patient Satisfaction Assessment), and 1.0 points (P < 0.0001; Patient Willingness Assessment). Correlations at Week 8 between IBD PRTI item score and Mayo endoscopy score were moderate: 0.47 (P < 0.0001; Patient Preference Assessment), 0.56 (P < 0.0001; Patient Satisfaction Assessment), and 0.44 (P < 0.0001; Patient Willingness Assessment) (Figure 5).

### Discussion

We have reported the first detailed and comprehensive set of PRO results on the use of tofacitinib in patients with moderately-to-severely active UC. The results showed that

short-term treatment with tofacitinib was associated with statistically significant improvement in HRQoL and patient preferences for the study medication compared with placebo. Improvements in HRQoL were dose-dependent and, at the maximum dose of tofacitinib examined (15 mg BID), the adjusted mean change in IBDQ total score between baseline and Week 8 was statistically significantly greater compared with placebo. These results support the clinical efficacy data reported previously from this Phase II study, whereby patients with moderately-to-severely active UC treated with tofacitinib were more likely to achieve clinical response and remission, and endoscopic response and remission, than those receiving placebo [7]. Our results are consistent with significant improvements in PROs for patients treated with tofacitinib reported from RCTs in other chronic inflammatory conditions, such as rheumatoid arthritis [17,18] and psoriasis [19].

# Relationship between PROs and the Mayo scores

The observed approximately linear relationship between the PROs of the IBDQ and the IBD PRTI with the Mayo scoring system for assessing clinical response demonstrated the clinical relevance of the IBDQ and the IBD PRTI in patients with moderately-to-severely active UC. Interestingly, we also observed statistically significant moderate to large correlations between the two domains of Mayo score being considered as PROs, namely stool frequency and rectal bleeding, and the IBDQ bowel domain subscore. Relationships between Mayo scores and both PRO measurements were stable, in the right direction (reflecting benefit to the patient), and approximately linear. Disease severity is reportedly the most important factor influencing HROoL in patients with UC [20,21], and the results we report provide quantitative evidence that reducing the signs and symptoms of UC with tofacitinib treatment improves patients' HRQoL. These results also prove the responsiveness of IBDQ score and PRTI items to therapeutic interventions. The relationships also provide an estimate of the magnitude of improvement; for example, a 1-point change on the total Mayo score corresponded, on average, to a change (improvement) of 8.0 (P < 0.0001) points in the total IBDO score. Furthermore, our results also suggest mucosal healing should be a therapeutic objective in patients with UC as patients achieving endoscopic remission (Mayo endoscopy subscore of 0) had significantly different IBDQ and IBD PRTI component scores compared with patients with persistent endoscopic disease activity.

Our results further support the use of PROs for assessment of drug efficacy. However, the low specificity of the IBDQ at the individual level to identify patients achieving remission defined by the Mayo score, indicate that PROs could be used as complementary endpoints to endoscopic or composite (clinical and endoscopic) scores.

# **IBD PRTI**

Patient choice of treatment is a central feature of IBD healthcare, and the IBD PRTI survey was specifically designed to determine a patient's treatment preference. We are not aware of any existing IBD instrument/tool that captures the important outcome of patient preference, and as such, the IBD PRTI may have a future role as a useful indicator of patient preference. We believe the trial we report is the first trial in patients with UC to incorporate this particular PRO and it was interesting to observe the approximate linear associations of the IBDQ with the Mayo scoring system were also replicated by the associations of the IBD PRTI survey with the Mayo scoring system. The development of novel PRO tools for investigating UC is warranted because current outcomes capture only a portion of the impact of the disease on patients' lives and may not accurately measure a patient's experience with UC [22].

# **Study limitations**

The limitations of our analyses are that they were based on a relatively small sample size from a single clinical trial that focused on patients with moderately-to-severely active disease. Also, the duration of the study was short, and the long-term benefit of tofacitinib on PROs remains to be evaluated. Future analyses from larger ongoing Phase III RCTs in UC (ClinicalTrials.gov identifiers: NCT01470612, NCT01458574, NCT01465763, and NCT01458951) will be performed to corroborate and expand our findings.

# Conclusions

Short-term treatment with tofacitinib was associated with statistically significant dose-dependent improvement in HRQoL and patient preference for the study medication. The results support the clinical efficacy and safety data previously reported for this Phase II study [7] and reinforce the rationale for continued investigation into the use of tofacitinib in the treatment of patients with moderately-toseverely active UC. In utilizing clinical efficacy data, we showed a strong, approximately linear relationship between the IBDQ, the IBD PRTI, and the Mayo scoring system, and also between the IBDQ bowel function domain subscore and the IBD PRTI, thus supporting the clinical relevance and validity of these PROs. Additionally, IBDQ and IBD PRTI scores were shown to be significantly different for patients achieving endoscopic remission compared with those who did not.

# **Additional files**

Additional file 1: IBD remission status (endoscopic remission vs IBDQ remission [total score ≥170]). Relationship between endoscopic remission and IBDQ remission.

Additional file 2: Institutional review board that approved the study. Full names of every Institutional review board that approved the study in each center.

Additional file 3: Inflammatory Bowel Disease Patient-Reported Treatment Impact. Components of the IBD Patient-Reported Treatment Impact questionnaire. Each of the three questions (except the question on previous treatment, which was informational only) was scored on a 5-point scale.

Additional file 4: Patient disposition. patient disposition in the study. Additional file 5: Relationship between Patient-Reported Treatment Impact and clinical disease activity in ulcerative colitis. Relationship between the components of the IBD Patient-Reported Treatment Impact (all patients) versus the Mayo partial score. IBD PRTI item scores: Patient satisfaction assessment; Extremely dissatisfied with study drug = 1, Dissatisfied with study drug = 2, Neither satisfied nor dissatisfied with study drug = 3, Satisfied with study drug = 4, Extremely satisfied with study drug = 5. Patient preference assessment; Definitely prefer study drug over prior treatment = 1, Slightly prefer study drug = 2, No preference = 3, Slightly prefer prior treatment = 4, Definitely prefer prior treatment = 5. Patient willingness assessment; Would definitely use study drug again = 1, Might use study drug again = 2, Not sure = 3, Might not use study drug again = 4, Would definitely not use study drug again = 5.

### Abbreviations

BID: Twice daily; FAS: Full analysis set; HRQoL: Health-related quality of life; IBD: Inflammatory bowel disease; IBDQ: Inflammatory bowel disease questionnaire; JAK: Janus kinase; PROs: Patient-reported outcomes; PRTI: Patient-reported treatment impact; RCT: Randomized controlled trial; UC: Ulcerative colitis.

#### **Competing interests**

JP has received consulting fees from Pfizer. CS, AGB, JCC, CM, and PH are Pfizer employees. The study was sponsored by Pfizer Inc, Dr. Julián Panés is supported by Grant SAF2012-33560 from Ministerio de Economiía y Competitividad, Spain.

#### Authors' contributions

JP, CS and CM participated in the design of the study, interpretation of data and drafting the manuscript; PH, JC and AB participated in the interpretation of data and provided a critical review of the manuscript for important intellectual content; JC and AB performed the statistical analysis. All authors read and approved the final manuscript and agree to be accountable for all aspects of the work in ensuring that questions related to the accuracy or integrity of any part of the work are appropriately investigated and resolved.

### Acknowledgments

The authors would like to thank the patients who were involved in this study, and the A3921063 investigators and study team. The authors would also like to thank the following study team members for their contribution to data analyses: Samantha Rousell and Ray Churnside. This study was sponsored by Pfizer Inc. Editorial support was provided by Martin Goulding, PhD, at Complete Medical Communications and was funded by Pfizer Inc. Dr. Julián Panés is supported by Grant SAF2012-33560 from Ministerio de Economiía y Competitividad, Spain.

Initial data from this study were reported at UEGW 2011, Stockholm, Sweden, October 22-26, 2011. Abstract number UEGW11-2815.

### Author details

<sup>1</sup>Hospital Clínic de Barcelona. IDIBAPS, CIBERehd, Barcelona 08036, Spain. <sup>2</sup>Pfizer Inc, Collegeville, PA, USA. <sup>3</sup>Pfizer Inc, Groton, CT, USA.

### Received: 28 September 2014 Accepted: 22 January 2015 Published online: 05 February 2015

#### References

- Molodecky NA, Soon IS, Rabi DM, Ghali WA, Ferris M, Chernoff G, et al. Increasing incidence and prevalence of the inflammatory bowel diseases with time, based on systematic review. Gastroenterology. 2012;142:46–54.
- Targownik LE, Singh H, Nugent Z, Bernstein CN. The epidemiology of colectomy in ulcerative colitis: results from a population-based cohort. Am J Gastroenterol. 2012;107:1228–35.
- Meyer D, Head R, Thompson J, Ghosh S, LaBranche T, Storer C, et al. Mechanism of action of the JAK inhibitor, CP-690550, in rheumatoid arthritis. 8th Cytokines and Inflammation Conference, San Diego, California, 2010.
- Flanagan ME, Blumenkopf TA, Brissette WH, Brown MF, Casavant JM, Shang-Poa C, et al. Discovery of CP-690,550: a potent and selective Janus kinase (JAK) inhibitor for the treatment of autoimmune diseases and organ transplant rejection. J Med Chem. 2010;53:8468–84.
- Ghoreschi K, Jesson MI, Li X, Lee JL, Ghosh S, Alsup JW, et al. Modulation of innate and adaptive immune responses by tofacitinib (CP-690,550). J Immunol. 2011;186:4234–43.
- Sewgobind VD, Quaedackers ME, van der Laan LJ, Kraaijeveld R, Korevaar SS, Chan G, et al. The Jak inhibitor CP-690,550 preserves the function of CD4CD25FoxP3 regulatory T cells and inhibits effector T cells. Am J Transplant. 2010;10:1785–95.
- Sandborn WJ, Ghosh S, Panes J, Vranic I, Su C, Rousell S, et al. Study A3921063 Investigators: Tofacitinib, an oral Janus kinase inhibitor, in active ulcerative colitis. N Engl J Med. 2012;367:616–24.
- Schroeder KW, Tremaine WJ, Ilstrup DM. Coated oral 5-aminosalicylic acid therapy for mildly to moderately active ulcerative colitis. A randomized study. N Engl J Med. 1987;317:1625–9.
- Irvine EJ, Feagan B, Rochon J, Archambault A, Fedorak RN, Groll A, et al. Quality of life: a valid and reliable measure of therapeutic efficacy in the treatment of inflammatory bowel disease. Canadian Crohn's Relapse Prevention Trial Study Group. Gastroenterology. 1994;106:287–96.
- Love JR, Irvine EJ, Fedorak RN. Quality of life in inflammatory bowel disease. J Clin Gastroenterol. 1992;14:15–9.
- Jennings AM, Lewis KS, Murdoch S, Talbot JF, Bradley C, Ward JD. Randomized trial comparing continuous subcutaneous insulin infusion and conventional insulin therapy in type II diabetic patients poorly controlled with sulfonylureas. Diabetes Care. 1991;14:738–44.
- Bradley C. Handbook of psychology and diabetes. In: Bradley C, editor. Diabetes treatment satisfaction questionnaire: DTSQ. Chur: Harwood Academic Publishers; 1994.
- Giuliano FA, Lamb J, Crossland A, Haughie S, Ellis P, Tamimi NA. A placebocontrolled exploratory study investigating the efficacy and safety of the phosphodiesterase type 5 inhibitor UK-369,003 for the treatment of men with

storage lower urinary tract symptoms associated with a clinical diagnosis of overactive bladder. BJU Int. 2010;106:666–73.

- Tamimi NA, Mincik I, Haughie S, Lamb J, Crossland A, Ellis P. A placebocontrolled study investigating the efficacy and safety of the phosphodiesterase type 5 inhibitor UK-369,003 for the treatment of men with lower urinary tract symptoms associated with clinical benign prostatic hyperplasia. BJU Int. 2010;106:674–80.
- Fairclough DL. Design and analysis of quality of life studies in clinical trials. 2nd ed. London: Chapman and Hall/CRC; 2010.
- 16. Fitzmaurice G, Laird N, Ware J. Applied Longitudinal Analysis. Somerset, NJ: Wiley-Blackwell; 2011.
- Strand V, Fleischmann R, Alten R, Koncz T, Zwillich SH, Bradley JD, et al. Effects of the oral JAK inhibitor tofacitinib monotherapy versus methotrexate on patient reported outcomes in the phase 3 oral START trial of active rheumatoid arthritis [abstract]. Ann Rheum Dis. 2013;72:252.
- Hall S, Nash P, Rischmueller M, Bossingham D, Cook N, Witcombe D, et al. Tofacitinib, an oral Janus kinase inhibitor: patient reported outcomes in an Australian Phase 3 rheumatoid arthritis study population. 54th Annual Scientific Meeting Australian Rheumatology Association 2013.
- Mamolo C, Harness J, Tan H, Menter A. Tofacitinib (CP-690,550), an oral Janus kinase inhibitor, improves patient-reported outcomes in a phase 2b, randomized, double-blind, placebo-controlled study in patients with moderate-to-severe psoriasis. J Eur Acad Dermatol Venereol. 2013; doi: 10.1111/jdv.12081.Epub ahead of print.
- Han SW, McColl E, Barton JR, James P, Steen IN, Welfare MR. Predictors of quality of life in ulcerative colitis: the importance of symptoms and illness representations. Inflamm Bowel Dis. 2005;11:24–34.
- Janke KH, Klump B, Gregor M, Meisner C, Haeuser W. Determinants of life satisfaction in inflammatory bowel disease. Inflamm Bowel Dis. 2005;11:272–86.
- Waljee AK, Joyce JC, Wren PA, Khan TM, Higgins PD. Patient reported symptoms during an ulcerative colitis flare: a Qualitative Focus Group Study. Eur J Gastroenterol Hepatol. 2009;21:558–64.

# Submit your next manuscript to BioMed Central and take full advantage of:

- Convenient online submission
- Thorough peer review
- No space constraints or color figure charges
- Immediate publication on acceptance
- Inclusion in PubMed, CAS, Scopus and Google Scholar
- Research which is freely available for redistribution

) **BioMed** Central

Submit your manuscript at www.biomedcentral.com/submit