# RESEARCH



# The effectiveness of continuity of care in patients with inflammatory bowel disease: a systematic review



Zijun Gu<sup>1†</sup>, Junyi Gu<sup>2†</sup> and Ping Liu<sup>1\*</sup>

# Abstract

Aim To investigate the effectiveness of continuity of care in patients with inflammatory bowel disease.

**Background** The prevalence of inflammatory bowel disease(IBD) is increasing by years, especially in China. Moreover, IBD is prolonged and difficult to heal, which seriously impairs the quality of life of patients. Some studies have identified that continuity of care could contribute to the improvement of the quality of life, but the results remains inconclusive in patients with IBD.

**Methods** PRISMA guidelines was the outline of this study. Review Manager Software (version 5.3) was used to carry out the data analysis. Outcome assessments included quality of life (QoL), remission rates, number of outpatient clinic visits, and medication adherence.

**Results** Ultimately, 12 studies involving 2415 patients were brought into this meta-analysis. The results indicated there was no significant difference for continuity of care to improve the QoL in intervention group (SMD = 0.02, 95% CI: -0.08, 0.12). Besides, the remission rates of disease had no difference with those patients in the two groups (OR = 1.07, 95% CI: 0.72, 1.60). However, continued care could contribute to the number of outpatient clinic visits (MD = -0.84, 95% CI: -1.19, -0.49) and patients' adherence to medication significantly (OR = 2.40, 95% CI: 1.16, 4.95).

**Conclusions** IBD patients could benefited from continuity of care with reducing their number of clinic visits and improving medication adherence. Nonetheless, there was no evidence of continuity of care contribute to QoL and remission of disease for these patients.

Keywords Inflammatory bowel Disease, Continuity of care, Meta-analysis, Systematic review

<sup>†</sup>Zijun Gu and Junyi Gu contributed equally to this work and should be regarded as co-first authors.

\*Correspondence:

Ping Liu

627088939@qq.com

<sup>1</sup>Department of Otorhinolaryngology & Clinical Allergy Center, The First Affiliated Hospital, Nanjing Medical University, Nanjing, P. R. China <sup>2</sup>Health School attached to Shanghai University of Medicine & Health Sciences, Shanghai, P. R. China



© The Author(s) 2024. **Open Access** This article is licensed under a Creative Commons Attribution 4.0 International License, which permits use, sharing, adaptation, distribution and reproduction in any medium or format, as long as you give appropriate credit to the original author(s) and the source, provide a link to the Creative Commons licence, and indicate if changes were made. The images or other third party material in this article are included in the article's Creative Commons licence, unless indicated otherwise in a credit line to the material. If material is not included in the article's Creative Commons licence, unless indicated otherwise in a credit line to the material. If material is not included in the article's Creative Commons licence and your intended use is not permitted by statutory regulation or exceeds the permitted use, you will need to obtain permission directly from the copyright holder. To view a copy of this licence, visit http://creativecommons.org/licenses/by/4.0/. The Creative Commons Public Domain Dedication waiver (http://creativecommons.org/publicdomain/zero/1.0/) applies to the data made available in this article, unless otherwise stated in a credit line to the data.

## Introduction

Inflammatory bowel disease (IBD), mainly comprising of ulcerative colitis (UC) and Crohn's disease (CD) [1], is a chronic inflammatory gastrointestinal disease. IBD was considered highly associated with western habits, in that, it was called western disease [2]. It is estimated that about 1 million people in the US and 2.5 million in Europe have IBD [3]. However, with the transform of diet and living habits, a gradual increase in the incidence of IBD is more evident in Asian populations [4]. In addition, studies have shown that, currently, China has the largest population of IBD patients in Asia. Therefore, IBD has become a global disease [5]. The pathogenesis of IBD is highly diverse. It is also characterized by erratic relapses and remissions. And there is no clinical cure for IBD. IBD patients have to live with this long-term chronic disease and rebuild their lives [6]. The lifelong disease experience can greatly impair the quality of life (QoL) of those IBD patients [7]. It can effectively reflect IBD patient's living condition, including their physical condition, psychological and social well-being and it can also be an indicator in monitoring care quality [8, 9]. There are different methods trying to improve the QoL of these patients, including continuity of care.

Continuity of care has a very broad and varied definition. Currently, the most widely accepted view is advanced by Jeannie L Haggerty. Haggerty proposes that continuity of care occurs when healthcare events are experienced by patients as coherent, connected and consistent with their complex care needs [10]. There are three dimensions in continuity of care, including informational, management and relational continuity. Informational continuity is recognized as the effective sharing and using of patients' personal information among health service providers. Management continuity is consistent and timely coordination of care and services. Relational continuity has been defined as a long-term, ongoing therapeutic relationship of patient-provider between different healthcare episodes (11–12). Continuity of care emphasizes information and relationship transfer and coordination of patients' care over time. It comes up with not only the exchange of patient information between different medical institutions and personnel, but also the continuity of patient care from hospital to home [13]. The advantage of this way lies in the ability to establish a continuous relationship between the nurse and the patient, and to provide the patient with personalized care to the greatest extent [14]. Continuity of care has been considered as an indispensable measure to prevent readmission and may improve QoL in patients with chronic disease [15]. Several studies have also demonstrated not only the health care providers but also patients requiring long-term care benefit from the implementation of the continuity of care conclusively [16]. Besides, studies showed that continuity of care can integrate all aspects of medical resources and reduces health cost effectively, as well as optimize patients' awareness about their diseases and self-care behavior. Eventually, it can improve those patients' QoL [17].

However, in the in-depth study, we found that there is a lack of unified standards for the intervention content of continuity of care for IBD patients, and there are certain differences in the evaluation of intervention effects. Continuity of care could improve the IBD patients' clinical outcomes? It remains very controversial for this moment [18, 19]. In addition to the inconsistency of research results, there is also a lack of comprehensive evaluation on the effect of continuity of care for IBD patients. Therefore, in this study, our goal is to update and synthesize findings on continuity of care for patients with IBD and evaluate what is the most popular way of continuity of care nowadays. What's more, we also want to investigate whether continuity of care could contribute to the IBD patients' disease outcomes or other aspects of their disease.

#### Methods

We took place a systematic review and meta-analysis to analyze the results of the randomized controlled trials. The study was carried out by acting in accordance with the Preferred Reporting Items for Systematic Reviews and Meta-Analyses (PRISMA) [20]. A protocol was previously registered on PROSPERO (CRD42021276040) [21].

#### Eligibility criteria and search strategy

Two of the investigators (ZJ and JY) systematically searched relevant literature published between the inception of each online databases and August 2022 from the following databases: PubMed, Embase, the Cochrane Library, CINAHL, Web of Science and Registers Clinicaltrials. Gov, with restriction to English language. Otherwise, we went over all potentially eligible studies, including articles, reviews, meta-analyses and systematic reviews, to ensure a comprehensive search. The following medical subject heading (MeSH) terms and free text terms in various combinations were used for framing the search strategy: ("Continuity of Patient Care" OR "Long-Term Care" OR "Home Care Services" OR "Delivery of Health Care, Integrated") AND ("Crohn's disease" OR "colitis, ulcerative" OR "inflammatory bowel diseases" OR "CD" OR "UC" OR "IBD"). Only randomized controlled trials in human were considered to include in the analysis.

#### Study selection and data collection

This review included only RCT with following inclusion criteria: Types of participants: patients (≥18 years)

diagnosed with IBD. Studies on cancer or psychiatric patients or other chronic diseases were excluded due to the special illness situation of those patients. Types of intervention: continuity of care interventions provided by any healthcare professional during and after hospital discharge. According to the connotation of continuity of care, to be included, the interventions had to address at least one type of informational or management or relational continuity. Types of outcome: at least including one of the quality of life or remission rates or number of outpatient clinic visits or medication adherence in the results evaluation. Considering that data from various studies will be combined and analyzed, studies with clear data descriptions are selected for inclusion in this study as far as possible. Two investigators (ZJ and JY) filtrated the title and abstract of retrieved literature to exclude the irrelevant studies independently. Then they determined if the articles were eligible for inclusion by reviewing the full text. All disagreements were discussed by the two investigators (ZJ and JY). Search strategies were checked by three investigators (ZJ, JY, PL).

#### **Quality appraisal**

All included studies were evaluated for their quality and risk of bias by two independent investigators (ZJ and JY) according to the Cochrane Risk of Bias Tool for RCTs, which contains: generation of the random sequence, allocation concealment, blinding of participants and personnel, blinding of outcome assessments, incomplete outcome data, selective reporting and other potential sources of research bias [22]. Each item needed to be judged by the investigator (JY) and given a conclusion of high, low or unclear risk of bias. Besides, the quality of the evidence would be rated as grade A, B, and C. Studies with grade C were excluded for further analysis. Any discrepancies were resolved by discussion.

#### **Data extraction**

One investigator (ZJ) performed the data extraction. First-author, publication year, country, type of disease, sample sizes, mean age, duration of follow-up, intervention methods, outcome were extracted into a form. The second investigator (JY) checked the data for completeness and accuracy. If no data which could be analyzed directly was reported, the raw data of the study was used to calculate the eligible data.

# Synthesis

A meta-analysis, aimed to estimate the efficacy of continuing care using Review Manager Software (version 5.3), was carried out based on the extracted data of two or more studies. For dichotomous data, using Mantel-Haenszel (MH) chi-square test to calculate the odds risk (OR) and its 95% confidence interval (CI). Inverse variance (IV) statistical method was used for continuous data. Statistical data were summarized using mean difference (MD) and standardized mean difference (SMD), depending on the consistency of the measures used in the study results [23]. Heterogeneity between studies was assessed by I<sup>2</sup> statistics and the Chi-square test. If I<sup>2</sup> value was  $\geq$ 50% or *P* was <0.10, we can define it has a significant heterogeneity. A random-effects model was employed in research of significant heterogeneity, otherwise we undertook a fixed-effects model to synthesize the data [24]. To explore the potential bias sources, sensitivity analysis and subgroup analysis were carried out. Forest plots were generated to display pooled estimates. Publication bias was not investigated due to each outcome including less than 10 studies [25].

# Results

# Search results

A total of 5082 articles and 448 registers were yielded by searching the electronic database. After removing the duplicates, 3780 records were screened by title and abstract. After excluding all of the irrelevant records, 156 studies were left for full manuscripts review. Of those records, 145 were excluded because they did not meet the pre-set criteria. At least, 11 articles were covered in our meta-analysis [26–36]. On account of Elkjaer et al. reported two separate RCTs carried out in Denmark and Ireland in an article, we analyzed the data as two independent studies. The study selection is summarized in Fig. S1.

#### Methodological quality assessment of studies included

Methodological quality of all the 12 studies meeting our inclusion criteria were assessed as grade B. The outcomes were shown in Table 1. Two studies did not include the process of randomization sequence generation. Allocation concealment was judged high risk of bias for one study which illustrated didn't conduct allocation concealment clearly, and four studies were ranged in unclear risk of bias. High risk of bias was found mainly in the deficiency of blinding. Only three studies mentioned using blinding, two of which reported the participants and study personnel were blinded while the remaining one were reported the outcome assessors were blinded. The rest of the articles were rated as high or unclear risk of performance and detection bias. Two studies were ranged in having high risk of bias for incomplete outcome data. Besides, in data analysis, they did not employ intention-to-treat principles to ensure the scientificity of the study and provide sufficient information to follow up. There were no identified selective reports and other potential biases in any of the included studies. The Fig. S2 summarized the risk of bias assessment for the included studies.

Authors (year)	Quality of studies included	Country	IBD type	Study design	Participants (Intervention group/Control group)	Age (Intervention/Control)	Dura- tion of follow-up (months)	Intervention	Control	Main outcomes (Measure- ment tools)
Andrew Mc- Combie et al. (2020) [26]	æ	New Zealand	UC+CD	UC + CD Parallel-RCT	50/50	35.2 ± 12.4/34.3 ± 12.9	12	smartphone app (IBDsmart and IBDoc)	standard care	QoL (IBDQ), number of outpatient clinic visits
Raymond K. Cross et al. (2018) [27]	۵	USA	UC+CD	UC + CD Parallel-RCT	231/117	40.1 ± 11.7/38.2 ± 12.5	12	Web-based tele-management system (TELE-IBD System)	standard care	QoL remission rate, number of outpatient clinic visits
Raymond K. Cross et al. (2012) [28]	ß	USA	nc	Parallel-RCT	25/22	40.3 ± 14.4/41.7 ± 13.9	12	Home tele-management (UC HAT)	best avail- able care	QoL (IBDQ), remis- sion rate, medication adherence
Margarita Elkjaer et al. (2010) [29]	۵	Ireland	Un n	Parallel-RCT	52/48	42 (18-68)/48 (19-95)	2	Web-based tele-management sys- tem (http://www.constant-care.dk.)	conven- tional treat-ment and follow-up in the IBD out- patient clinic	QoL (SIBDQ), medication adherence
Margarita Elkjaer et al. (2010) [29]	۵	Denmark	Un Un	Parallel-RCT	911/211	41 (21–69)/48 (21–69)	2	Web-based tele-management sys- tem (http://www.constant-care.dk.)	conven- tional treat-ment and follow-up in the IBD out- patient clinic	Qol (SIBDQ), medication adherence
Alan C. Moss et al. (2009) [30]	в	USA	NC	Parallel-RCT	21/60	44±16/47±17	Q	Patient Support Program	standard care	QoL (SIBDQ), medication adherence
Anna-Maija Puolanne et al. (2019) [31]	Ю	Finland	UC+CD	Parallel-RCT	63/60	Υ	12	home monitoring	control care	QoL (15D-ques- tionnaire), number of outpatient

Authors (year)	Quality of studies	Country	IBD type	Study design	Participants (Intervention	Age (Intervention/Control)	Dura- tion of	Intervention	Control	Main outcomes
	included		:		group/Control group)		follow-up (months)			(Measure- ment tools)
Guillaume Bonnaudet et al. (2017) [32]	а	France	UC + CD	UC+CD Parallel-RCT	29/25	32.7±10.9/32.7±12.6	12	Web-based tele-management system and smartphone app (EasyMICI–MaMICI)	standard care	QoL (SIBDQ), remission rate, number of outpatient
Marin J de Jong et al. (2017) [33]	Ф	Netherlands	UC + CD	UC+CD Parallel-RCT	465/444	44.0±14.1/44.1±14.2	12	Web-based tele-management system (mylBDcoach)	standard care	Cold (SIBDQ), Doutpa- of outpa- tient visits, medication adherence
Matthew Schliep et al. (2020) [34]	Ω.	USA	UC+CD	UC+CD Parallel-RCT	145/72	39.5 ± 12.0/38.3 ± 12.5	12	Web-based tele-management system (TELE-IBD)	standard care	QoL (SF-12)
Javier Del Hoyo et al. (2018) [35]	۵	Spain	UC+CD	UC + CD Parallel-RCT	42/21	39.31 (22–61)/41.12 (19–66)	Q	Web-based tele-management system (TECCU)/Nursing care by telephone	usual care	QoL (IBDQ-9), remission rate, number of outpatient clinic visits, medication adherence
Lars-Petter Jelsness- Jørgensen et al. (2012) [36]	B 0]	Norway	UC + CD	UC + CD Parallel-RCT	71/69	<b>43.0±16.1/46.2±15.5</b>	12	Nurse-led follow-up	Conven- tional follow-up	QoL (IBDQ)
IBDQ, Inflamr	matory Bowel E	Disease Questionne	aire; SIBDQ, SI	hort Inflammatory	Bowel Disease Que:	stionnaire; SF-12, 12-item Short Fo	m Health Surve	IBDQ, Inflammatory Bowel Disease Questionnaire; SIBDQ, Short Inflammatory Bowel Disease Questionnaire; SF-12, 12-item Short Form Health Survey; IBDQ – 9, Inflammatory Bowel Disease Questionnaire; NA, not applicable	Questionnaire;	NA, not applica

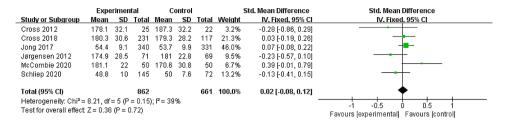


Fig. 1 Forest plot of the fixed-effects meta-analysis evaluating the effect of continuity of care interventions on QoLCI: confidence interval; IV: Inverse variance

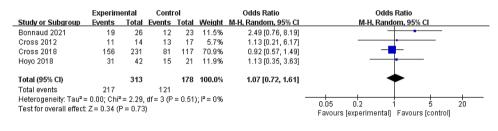


Fig. 2 Forest plot of the fixed-effects meta-analysis evaluating the effect of continuity of care interventions on remission ratesCI: confidence interval; M-H: Mantel-Haenszel

#### Main characteristics of the eligible studies

Table 1 showed main features of the 12 parallel-RCTs comprising of 2415 patients. The publication data ranged from 2009 to 2020. In these studies, the age of the patients participating ranged from 32.7 to 48 years old. The shortest follow-up was 6 months, whereas the longest follow-up lasted 12 months. Nine studies compared distance management with standard care, while another three trails compared patient support program, home monitoring and nurse-led follow-up with standard care, control care, and conventional follow-up, respectively. The majority of trials did not describe specific details, such as the timing of follow-up or the method of patient education in the control group. Cross et al. and Schliep et al. undergone three arms trials which control group was standard care and intervention group receive telemedicine education in different frequency. At the same time, Hoyo et al. trial were three arms too which compared the efficacy of web-based tele-management system, telephone nursing care, and usual care. We merged intervention group data in the three trials for meta-analysis, because we did not pay close attention to the frequency and form of continuity of care.

#### Effect of the intervention

#### Primary outcome: quality of life

All studies took quality of life as primary or secondary outcomes, of which 5 of the studies had data gaps that ultimately prevented them from being combined and 1 trail calculated the scores in error. As a result, a total of 6 studies' data were included for analyzing in the metaanalysis for quality of life [26–28, 33, 34, 36]. Four trials reported improvements in IBDQ scores one year later [26–28, 36], another 2 trails used SIBDQ [33] and SF-12 [34] to report the level of quality of life after one year, respectively. A fixed-effects meta-analysis of the studies showed that continuity of care did not significantly improve QoL (SMD=0.02, 95% CI: -0.08, 0.12), with no certain heterogeneity ( $I^2$ =39%, P=0.15) (Fig. 1). In addition, we deleted every eligible study one by one to carry out sensitivity analysis. The results were similar and the combined results were highly reliable.

#### Secondary outcome: remission rates

Four studies provided data on the rates of remission in 491 IBD patients; a forest plot of their results is shown in Fig. 2, which illustrated no statistical effect on this outcome was found from combining these studies (OR=1.07, 95% CI: 0.72, 1.60) with no heterogeneity ( $I^2$ =0%, P=0.51) [27, 28, 32, 35]. The results remained stable after sensitivity analysis. It demonstrated the robustness of pooled data of the review process.

# Secondary outcome: number of outpatient clinic visits/ patient/year

Six studies reported the number of outpatient clinic visits in IBD patients after continuity of care intervention (26– 27, 31–33, 35). However, 2 trials did not perform sufficient information to allow for meta-analysis, so they were not included in the analysis [27, 35]. The rest of the four articles offered appropriate data [26, 31–33]. According to the results of random-effects meta-analysis, a significant reduction was observed in the visits of outpatient clinic in continuity of care group compared with standard care (MD =-0.84, 95% CI: -1.19, -0.49) during one year. Effect sizes varied, and the I<sup>2</sup> of 61% suggested the presence of heterogeneity (I<sup>2</sup>=61%, P=0.05). A sensitivity analysis found that dropping any single studies was not

	Expe	rimen	tal	С	ontrol			Mean Difference	Mean Difference
Study or Subgroup	Mean	SD	Total	Mean	SD	Total	Weight	IV, Random, 95% Cl	IV, Random, 95% Cl
1.4.1 Telemanagem	ent syste	m							
Bonnaud 2021	2.2	2.2	26	4.1	2.9	19	4.6%	-1.90 [-3.45, -0.35]	
Jong 2017	1.55	1.5	465	2.34	1.64	444	41.1%	-0.79 [-0.99, -0.59]	
Subtotal (95% CI)			491			463	45.7%	-1.07 [-2.01, -0.13]	
Heterogeneity: Tau <sup>2</sup> :	= 0.30; Ch	ni² = 1.	.93, df=	= 1 (P =	0.17);	l <sup>2</sup> = 48 <sup>o</sup>	%		
Test for overall effect	: Z = 2.22	(P = 0	1.03)						
1.4.2 Smartphone a	pp								
McCombie 2020	0.6	0.9	50	1.7	0.8	50	33.4%	-1.10 [-1.43, -0.77]	-
Subtotal (95% CI)			50			50	33.4%	-1.10 [-1.43, -0.77]	◆
Heterogeneity: Not a	pplicable								
Test for overall effect	:Z=6.46	(P < 0	0.00001	)					
1.4.3 Home monitori	ng								
Puolanne 2019	2.3	1.5	63	2.6	1.75	60	20.9%	-0.30 [-0.88, 0.28]	
Subtotal (95% CI)			63			60	20.9%	-0.30 [-0.88, 0.28]	◆
Heterogeneity: Not a	pplicable								
Test for overall effect	: Z = 1.02	(P = 0	).31)						
Total (95% CI)			604			573	100.0%	-0.84 [-1.19, -0.49]	◆
Heterogeneity: Tau <sup>2</sup> :	= 0.07; Ch	ni² = 7.	.71, df=	= 3 (P =	0.05);	l <sup>2</sup> = 61 <sup>4</sup>	%		
Test for overall effect	:Z=4.69	(P < 0	.00001	)					-4 -2 U 2 4
Test for subaroup dif	ferences:	Chi <del>r</del> :	= 5.64.	df = 2 (f	P = 0.0	6), I <sup>2</sup> =	64.5%		Favours [experimental] Favours [control]

Fig. 3 Forest plot of the Random-effects meta-analysis evaluating the effect of continuity of care interventions on number of outpatient clinic visitsCl: confidence interval; IV: Inverse variance

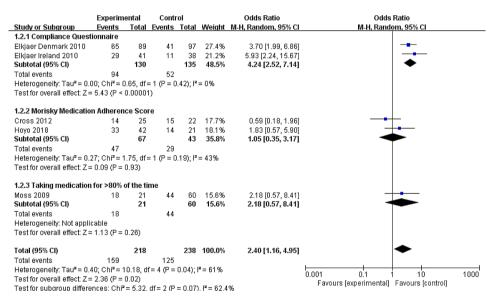


Fig. 4 Forest plot of the Random-effects meta-analysis evaluating the effect of continuity of care interventions on medication adherenceCI: confidence interval; M-H: Mantel-Haenszel

associated with decreased heterogeneity. When subgroup analysis was assessed by type of intervention, the heterogeneity decreased a little ( $I^2$ =48%, P=0.17) that indicated type of intervention were a source of heterogeneity probably. The subgroup analysis also suggested significant differences in the intervention of tele-management system and smartphone app (MD =-1.07, 95% CI: -2.01, -0.13, and MD =-1.10, 95% CI: -1.43, -0.77, respectively, Fig. 3), whereas there was no certain difference between groups in home monitoring (MD =-0.30, 95% CI: -0.88, 0.28).

# Secondary outcome: medication adherence

Six RTCs reported on the medication adherence [28-30, 33, 35]. Due to the certain differences in the way data are reported, Jong et al's data could not be pooled with the others [33]. They reported the target outcome with

continuous data, while other authors used dichotomous data. Finally, five studies were included in the meta-analysis [28–30, 35]. Compared to standard care, continuity of care could improve the adherence of taking medication (OR=2.40, 95% CI: 1.16, 4.95), however, there was heterogeneity (I<sup>2</sup>=62%, P=0.04). Based on instrument of adherence measurement, the results of the subgroup analysis reducing the heterogeneity indicated that different measure instrument could be the source of heterogeneity. Furthermore, the heterogeneity decreased significantly (I<sup>2</sup>=0%, P=0.42) by excluding Cross et al's study published in 2012, and this analysis suggested effects of continuity of care (OR=3.84, 95% CI: 2.22, 5.45) with an enhanced effect size (Figs. 4 and 5).

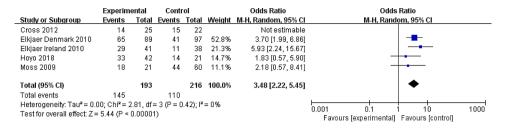


Fig. 5 Forest plot of the sensitivity analysis excluding Cross et al. study published in 2012CI: confidence interval; M-H: Mantel-Haenszel

## Discussion

This meta-analysis was conducted to examine the effectiveness of continuity of care in patients with IBD. At the beginning of the study, we proceeded a detailed literature selection and quality evaluation. The included articles were evaluated with the Cochrane risk bias assessment tool and 12 studies were rated as grade B. There are various ways of continuity of care such as nurse-led follow up, telephone-follow up, telemedicine and mixed intervention [37]. However, in this research, it suggests that telemedicine has become the most popular continuous care way in recent years [38]. Almost two thirds of the included literatures used telemedicine to make changes to the IBD patients about their QoL or the other aspects of their disease.

Previous studies have proved that continuity of care could contribute to their medical satisfaction [39], health promotion behavior [40], adherence to medication [41] and hospital use [42]. However, in our study, the results indicated that continuous care did not effectively improve the QoL (SMD=0.02, 95% CI: -0.08, 0.12) of patients with IBD. This result remains relatively consistent after heterogeneity test carried out in these studies. Therefore, our results suggest continuous care cannot significantly improve the QoL of IBD patients. Nevertheless, there is still the possibility of bias in results caused by intervention methods and basic information of the patients. Moreover, continuity of care did not show a significant effect in improving or reducing the remission rates in these patients as well. Meanwhile, the result demonstrated continuity of care by telemedicine platform was a comparatively secure care model which didn't lead to aggravation of disease symptoms [43]. The pooled data has proved it robustness during the sensitivity analysis. In addition, only 4 of the included studies provided relevant data on remission rate for analysis. As a result, the amount of data available for analysis is small, which should have more studies to clarify the effectiveness of continuous care in the remission rates of their disease.

When we synthesized the results of other studies, our study found that continuity of care could decrease the patients' hospital visits (MD =-0.84, 95% CI: -1.19, -0.49). In addition, it can improve the patients' level of medical compliance effectively [44, 45]. However, the data of the

studies had great heterogeneity ( $I^2=61\%$ , P=0.05) due to the homogenization and transformation of the data, with the merger. After analyzing the sources of heterogeneity in these literatures, we concluded that the intervention method was the reason for the huge difference. Then, we conducted another subgroup analysis, and the results of it showed the intervention of continuous care was still very positive and meaningful, as well as the stable results. Patients using mobile applications and web-based platforms showed a large gap in this study, which may be due to differences in the content and form of telemedicine. Compared with the web-based platform, applications had higher convenience [46]. It is not constrained by time and place, which can be more expedient for patients to use [47]. Nevertheless, no difference in medical compliance was observed in the home-monitoring care group compared with web-based platforms (MD =-0.30, 95% CI: -0.88, 0.28). Exploring the reasons may be under these two methods, the number of outpatient visits or the frequency of medical resource use of IBD patients did not improve significantly. There is no difference in convenience between these two intervention methods, and compared with telemedicine, these two intervention methods do not have their advantages as well. In terms of medical compliance, our study also came to very positive conclusions. We believe that continuous care can improve the treatment compliance of patients with IBD [48]. Although there is some heterogeneity in the data, we also found a similar source of heterogeneity through analysis-intervention methods. In view of the heterogeneity of data, sensitivity analysis of data elimination was also conducted for every single literature. When Cross's study conducted 2012 was removed, the results reached stability. After in-depth analysis of this article, we found that the heterogeneity of this study may be its small sample size, with only 14 patients in the intervention group receiving final data collection, while 21 patients in the control group.

Nowadays, telemedicine has become the most popular way to carry on the continuous care for those patients with chronic diseases [49]. Compared to other means of intervention, telemedicine has its unique advantages [50, 51]. Application (APP) is a common carrier of telemedicine, it has provided IBD patients with a useful adjunct to their disease management [52]. It created not only a lot of convenience for those patients who live a long distance from their health provider but also reduced other costs and risks incurred by travelling for medical treatment [53]. It can serve people's health requirement anytime, as long as you have a phone or a tablet. It is not limited to web pages and can be used even without the internet. Especially in the context of COVID-19, it is even more indispensable for people with IBD to stay at home and away from crowd to prevent infection and stay healthy [54]. In the meantime, safety of patients remains a concern with continuous care by means of telemedicine platform management. Safety issues mainly involves poor design of information management platform. Encouraging medical staff to report problems associated with the telemedicine platform, engaging patients in their own care and utilizing electronic medical record or personal health record what is an interactive tool are maybe some effective solutions to improve patient safety [55, 56].

Now, there have also been research claimed that telemedicine cannot contribute to the IBD patients' quality of life [57]. Even those patients identified benefits for the telemedicine, including a greater knowledge o of the disease. It can also help them with their symptoms monitoring. Moreover, patients can strengthen the connection with their health care provider and increases their satisfaction with medical care as well. Some researchers are looking into the reasons why patients' QoL have no relationship with the telemedicine [58]. It claimed the reason may be that the patient's continuous care compliance has decreased during this time or the saturation of continuous care information within a few months. From a software design perspective, some scholars believe we need to provide those patients with more diverse and personalized systems. Designing such a tele medical method may be more attractive to such patients, and more able to help them manage their disease and improve their QoL [59].

Patients with IBD often experience complex disease changes, and because of the nature of the disease, they need to carry out a life-long disease management [60]. In this case, the existence of continuity of care is becoming more and more important. If it is not available, it may create a huge gap in the communication and management and affect the prognosis and rehabilitation of patients [61]. However, it is still very imperative to have more and more higher-quality studies to figure out whether continuity of care could make improvements on the IBD patients with their disease management.

# Limitations

There are a number of inevitable limitations in our article. First of all, continuity of care comprised lots of multicomponent interventions, we didn't find out the full range of interventions for continuing care, which leaded to although as comprehensive information retrieval as possible was carried out, we might still miss potential target literature. Secondly, a few eligible studies that reported incomplete data were eliminated in our analysis, which might bring about inaccuracies to our outcomes. Finally, significant statistical heterogeneity was observed in the analysis of continuity of care effects on number of outpatient clinic visits and medication adherence. Though our subgroup analysis and sensitivity analysis found the possible sources of heterogeneity by single article, we couldn't conduct meta-regression analysis to verify factors that may generate heterogeneity due to the limitations on the number of studies.

## **Conclusion and relevance to clinical practice**

In conclusion, continuity of care could not significantly improve the QoL and disease activity of patients with IBD. Whereas, it can significantly reduce the number of hospital visits of patients, improve their adherence to disease treatment and ensure the safety of IBD patients. Although there are various continuing care methods (such as nurse-led follow-up, mobile APP, patient support program, Web-based tele-management system), telemedicine has become the most popular and common way to carry out the continuing care nowadays from the perspective of frequency and effect. In the future, more personalized and intelligent remote management platforms need to be developed to promote IBD patients to maintain remission. Further validation of the positive effects of continuing care on other aspects of IBD patients and the results of this study are still needed. By compiling the existing research results, this meta-analysis might provide clinical practice with evidence of a consistent effect and develop a useful clinical guideline in the end.

#### Supplementary Information

The online version contains supplementary material available at https://doi org/10.1186/s12876-023-03109-3.

Supplementary Material 1

#### Author contributions

ZJG and JYG contributed equally to the work. ZJG and JYG contributed to the conception and design of the study. ZJG participated in literature searching, literature screening, data extraction and writing work. JYG participated in quality assessment, data analysis and writing work. PL approval of final manuscript. All the authors read and approved the final version of the manuscript.

#### Funding

This work was supported by the First Affiliated Hospital of Nanjing Medical University (Jiangsu Provincial People's Hospital) 2022 Clinical Improvement Engineering Nursing Project (JSPH-NC-2022-8).

#### Data availability

The datasets and materials analyzed during the current study are available from the corresponding author upon reasonable request.

#### Declarations

**Consent for publication** 

Not applicable.

Ethics approval and consent to participate

Not applicable.

#### **Competing interests**

The authors declare no competing interests.

Received: 19 September 2023 / Accepted: 27 December 2023 Published online: 08 January 2024

#### References

- Mulder DJ, Noble AJ, Justinich CJ, Duffin JM. A tale of two Diseases: the history of inflammatory bowel Disease. J Crohns Colitis. 2014;8(5):341–8. https:// doi.org/10.1016/j.crohns.2013.09.009
- Rapozo DC, Bernardazzi C, de Souza HS. Diet and Microbiota in inflammatory bowel Disease: the gut in disharmony. World J Gastroenterol. 2017;23(12):2124–40. https://doi.org/10.3748/wjg.v23.i12.2124
- Ananthakrishnan AN. Epidemiology and risk factors for IBD. Nat Rev Gastroenterol Hepatol. 2015;12(4):205–17. https://doi.org/10.1038/nrgastro.2015.34
- 4. Ran Z, Wu K, Matsuoka K, Jeen YT, Wei SC, Ahuja V, Chen M, Hu PJ, Andoh A, Kim HJ, Yang SK, Watanabe M, Ng SC, Hibi T, Hilmi IN, Suzuki Y, Han DS, Leung WK, Sollano J, Ooi CJ, Qian J. Asian Organization for Crohn's and Colitis and Asia Pacific Association of Gastroenterology practice recommendations for medical management and monitoring of inflammatory bowel Disease in Asia. J Gastroenterol Hepatol. 2021;36(3):637–45. https://doi.org/10.1111/ jgh.15185
- Mak WY, Zhao M, Ng SC, Burisch J. The epidemiology of inflammatory bowel Disease: East meets west. J Gastroenterol Hepatol. 2020;35(3):380–9. https:// doi.org/10.1111/jgh.14872
- Kaplan GG. The global burden of IBD: from 2015 to 2025. Nat Rev Gastroenterol Hepatol. 2015;12(12):720–7. https://doi.org/10.1038/nrgastro.2015.150
- Litta F, Scaldaferri F, Parello A, De Simone V, Gasbarrini A, Ratto C. Anorectal function and quality of life in IBD patients with a Perianal complaint. J Invest Surg. 2021;34(5):547–53. https://doi.org/10.1080/08941939.2019.1658830
- Knowles SR, Graff LA, Wilding H, Hewitt C, Keefer L, Mikocka-Walus A. Quality of life in inflammatory bowel Disease: a systematic review and Meta-analyses-part I. Inflamm Bowel Dis. 2018;24(4):742–51. https://doi.org/10.1093/ibd/ izx100
- Roseira J, Magro F, Fernandes S, Simões C, Portela F, Vieira AI, Patita M, Leal C, Lago P, Caldeira P, Gago T, Currais P, Dias CC, Santiago M, Dias S, de Tavares H. Sexual quality of life in inflammatory bowel Disease: a Multicenter, National-Level Study. Inflamm Bowel Dis. 2020;26(5):746–55. https://doi.org/10.1093/ ibd/izz185
- Haggerty JL, Reid RJ, Freeman GK, Starfield BH, Adair CE, McKendry R. Continuity of care: a multidisciplinary review. BMJ. 2003;327(7425):1219–21. https://doi.org/10.1136/bmj.327.7425.1219
- Facchinetti G, D'Angelo D, Piredda M, et al. Continuity of care interventions for preventing hospital readmission of older people with chronic Diseases: a meta-analysis. Int J Nurs Stud. 2020;101:103396. https://doi.org/10.1016/j. ijnurstu.2019.103396
- Lampe D, Grosser J, Gensorowsky D, et al. The relationship of continuity of Care, Polypharmacy and Medication Appropriateness: a systematic review of Observational studies. Drugs Aging. 2023;40(6):473–97. https://doi. org/10.1007/s40266-023-01022-8
- Choi E, Lee IH. Relational continuity of care in community pharmacy: a systematic review. Health Soc Care Community. 2022;30(1):e39–e50. https:// doi.org/10.1111/hsc.13428
- Menon A. Continuity of care: under Attack. Br J Psychiatry. 2020;217(1):399. https://doi.org/10.1192/bjp.2020.25

- Hussey PS, Schneider EC, Rudin RS, Fox DS, Lai J, Pollack CE. Continuity and the costs of care for chronic Disease. JAMA Intern Med. 2014;174(5):742–8. https://doi.org/10.1001/jamainternmed.2014.245
- Amjad H, Carmichael D, Austin AM, Chang CH, Bynum JP. Continuity of Care and Health Care Utilization in older adults with Dementia in fee-for-service Medicare. JAMA Intern Med. 2016;176(9):1371–8. https://doi.org/10.1001/ jamainternmed.2016.3553
- Uijen AA, Bischoff EW, Schellevis FG, Bor HH, van den Bosch WJ, Schers HJ. Continuity in different care modes and its relationship to quality of life: a randomised controlled trial in patients with COPD. Br J Gen Pract. 2012;62(599):e422–8. https://doi.org/10.3399/bjgp12X649115
- Abutaleb A, Buchwald A, Chudy-Onwugaje K, Langenberg P, Regueiro M, Schwartz DA, Tracy JK, Ghazi L, Patil SA, Quezada SM, Russman KM, Quinn CC, Jambaulikar G, Beaulieu DB, Horst S, Cross RK. Inflammatory bowel Disease Telemedicine Clinical Trial: impact of Educational text messages on Disease-Specific Knowledge over 1 year. Inflamm Bowel Dis. 2018;24(10):2191–7. https://doi.org/10.1093/ibd/izy149
- Borgaonkar MR, Townson G, Donnelly M, Irvine EJ. Providing diseaserelated information worsens health-related quality of life in inflammatory bowel Disease. Inflamm Bowel Dis. 2002;8(4):264–9. https://doi. org/10.1097/00054725-200207000-00005
- Moher D, Liberati A, Tetzlaff J, Altman DG, PRISMA Group. Preferred reporting items for systematic reviews and meta-analyses: the PRISMA statement. PLoS Med. 2009;6(7):e1000097. https://doi.org/10.1371/journal.pmed.1000097
- 21. Continuity of care. Interventions for in patients' quality of lives with inflammatory bowel Disease: a systematic review and meta-analysis of randomized controlled trials. PROSPERO 2021 CRD42021276040 [https://www.crd.york. ac.uk/PROSPERO/#recordDetails]
- Zhu QM, Liu J, Hu HY, Wang S. Effectiveness of nurse-led early discharge planning programmes for hospital inpatients with chronic Disease or rehabilitation needs: a systematic review and meta-analysis. J Clin Nurs. 2015;24(19– 20):2993–3005. https://doi.org/10.1111/jocn.12895
- 23. DerSimonian R, Laird N. Meta-analysis in clinical trials. Control Clin Trials. 1986;7(3):177–88. https://doi.org/10.1016/0197-2456(86)90046-2
- Higgins JP, Thompson SG, Deeks JJ, Altman DG. Measuring inconsistency in meta-analyses. BMJ. 2003;327(7414):557–60. https://doi.org/10.1136/ bmj.327.7414.557
- 25. Cooper H, Hedges VL, Valentine JC, editors. Handbook of research synthesis and meta-analysis. Volume 2. New York: Russell Sage Foundation; 2009.
- McCombie A, Walmsley R, Barclay M, Ho C, Langlotz T, Regenbrecht H, Gray A, Visesio N, Inns S, Schultz M. A Noninferiority Randomized Clinical Trial of the Use of the smartphone-based health applications IBDsmart and IBDoc in the Care of Inflammatory Bowel Disease patients. Inflamm Bowel Dis. 2020;26(7):1098–109. https://doi.org/10.1093/ibd/izz252
- Cross RK, Langenberg P, Regueiro M, Schwartz DA, Tracy JK, Collins JF, Katz J, Ghazi L, Patil SA, Quezada SM, Beaulieu D, Horst SN, Russman K, Riaz M, Jambaulikar G, Sivasailam B, Quinn CC. A randomized controlled trial of TELEmedicine for patients with inflammatory bowel Disease (TELE-IBD). Am J Gastroenterol. 2018;114(3):472–82. https://doi.org/10.1038/s41395-018-0272-8
- Cross RK, Cheevers N, Rustgi A, Langenberg P, Finkelstein J. Randomized, controlled trial of home telemanagement in patients with ulcerative Colitis (UC HAT). Inflamm Bowel Dis. 2012;18(6):1018–25. https://doi.org/10.1002/ ibd.21795
- Elkjaer M, Shuhaibar M, Burisch J, Bailey Y, Scherfig H, Laugesen B, Avnstrøm S, Langholz E, O'Morain C, Lynge E, Munkholm P. E-health empowers patients with ulcerative Colitis: a randomised controlled trial of the web-guided 'Constant-care' approach. Gut. 2010;59(12):1652–61. https://doi.org/10.1136/ gut.2010.220160
- 30. Moss AC, Chaudhary N, Tukey M, Junior J, Cury D, Falchuk KR, Cheifetz AS. Impact of a patient-support program on mesalamine adherence in patients with ulcerative colitis–a prospective study. J Crohns Colitis. 2009;4(2):171–5. https://doi.org/10.1016/j.crohns.2009.10.002
- Puolanne AM, Kolho KL, Alfthan H, Färkkilä M. Is home monitoring of inflammatory bowel Disease feasible? A randomized controlled study. Scand J Gastroenterol. 2019;54(7):849–54. https://doi.org/10.1080/00365521.2019.161 8910
- 32. Bonnaud G, Haennig A, Altwegg R, Caron B, Boivineau L, Zallot C, Gilleta de Saint-Joseph C, Moreau J, Gonzalez F, Reynaud D, Faure P, Aygalenq P, Combis JM, Peyrin-Biroulet L. Real-life pilot study on the impact of the telemedicine platform EasyMICI-MaMICI® on quality of life and quality of care in patients with inflammatory bowel Disease. Scand J Gastroenterol. 2021;56(5):530–6. https://doi.org/10.1080/00365521.2021.1894602

- 33. de Jong MJ, van der Meulen-de Jong AE, Romberg-Camps MJ, Becx MC, Maljaars JP, Cilissen M, van Bodegraven AA, Mahmmod N, Markus T, Hameeteman WM, Dijkstra G, Masclee AA, Boonen A, Winkens B, van Tubergen A, Jonkers DM, Pierik MJ. Telemedicine for management of inflammatory bowel Disease (mylBDcoach): a pragmatic, multicentre, randomised controlled trial. Lancet. 2017;390(10098):959–68. https://doi.org/10.1016/ S0140-6736(17)31327-2
- 34. Schliep M, Chudy-Onwugaje K, Abutaleb A, Langenberg P, Regueiro M, Schwartz DA, Tracy JK, Ghazi L, Patil SA, Quezada S, Russman K, Horst S, Beaulieu D, Quinn C, Jambaulikar G, Cross RK. TELEmedicine for patients with inflammatory bowel Disease (TELE-IBD) does not improve depressive symptoms or General Quality of Life compared with Standard Care at Tertiary Referral centers. Crohns Colitis 360. 2020;2(1):otaa002. https://doi. org/10.1093/crocol/otaa002
- Del Hoyo J, Nos P, Faubel R, Muñoz D, Domínguez D, Bastida G, Valdivieso B, Correcher M, Aguas M. A web-based Telemanagement System for improving Disease Activity and Quality of Life in patients with Complex Inflammatory Bowel Disease: pilot randomized controlled trial. J Med Internet Res. 2018;20(11):e11602. https://doi.org/10.2196/11602
- Jelsness-Jørgensen LP, Bernklev T, Henriksen M, Torp R, Moum B. Is patient reported outcome (PRO) affected by different follow-up regimens in inflammatory bowel Disease (IBD)? A one year prospective, longitudinal comparison of nurse-led versus conventional follow-up. J Crohns Colitis. 2012;6(9):887–94. https://doi.org/10.1016/j.crohns.2012.01.021
- Gulliford M, Naithani S, Morgan M. What is 'continuity of care'? J Health Serv Res Policy. 2006;11(4):248–50. https://doi.org/10.1258/135581906778476490
- Atreja A, Otobo E, Ramireddy K, Deorocki A. Remote Patient Monitoring in IBD: Current State and Future Directions. Curr Gastroenterol Rep. 2018;20(2):6. https://doi.org/10.1007/s11894-018-0611-3
- Bethishou L, Herzik K, Fang N, Abdo C, Tomaszewski DM. The impact of the pharmacist on continuity of care during transitions of care: A systematic review. J Am Pharm Assoc (2003). 2020;60(1):163–177.e2. https://doi. org/10.1016/j.japh.2019.06.020
- Chen CC, Cheng SH. Continuity of care and changes in medication adherence among patients with newly diagnosed Diabetes. Am J Manag Care. 2016;22(2):136–42.
- Atreja A. Smarter care for patients with inflammatory bowel Disease: a necessity for IBD Home, Value-Based Health Care and treat-to-target strategies. Inflamm Bowel Dis. 2018;24(7):1460–1. https://doi.org/10.1093/ibd/izy164
- Facchinetti G, D'Angelo D, Piredda M, Petitti T, Matarese M, Oliveti A, De Marinis MG. Continuity of care interventions for preventing hospital readmission of older people with chronic Diseases: a meta-analysis. Int J Nurs Stud. 2020;101:103396. https://doi.org/10.1016/j.ijnurstu.2019.103396
- McDowell JE, McClean S, FitzGibbon F, Tate S. A randomised clinical trial of the effectiveness of home-based health care with telemonitoring in patients with COPD. J Telemed Telecare. 2015;21(2):80–7. https://doi.org/10.1177/1357 633X14566575
- Jackson BD, Gray K, Knowles SR, De Cruz P. EHealth Technologies in Inflammatory Bowel Disease: a systematic review. J Crohns Colitis. 2016;10(9):1103–21. https://doi.org/10.1093/ecco-jcc/jjw059
- 45. Zhen J, Marshall JK, Nguyen GC, Atreja A, Narula N. Impact of Digital Health Monitoring in the management of inflammatory bowel Disease. J Med Syst. 2021;45(2):23. https://doi.org/10.1007/s10916-021-01706-x
- Kelso M, Feagins LA. Can smartphones help deliver smarter care for patients with inflammatory bowel Disease? Inflamm Bowel Dis. 2018;24(7):1453–9. https://doi.org/10.1093/ibd/izy162
- Grustam AS, Severens JL, De Massari D, Buyukkaramikli N, Koymans R, Vrijhoef HJM. Cost-effectiveness analysis in Telehealth: a comparison between Home Telemonitoring, Nurse Telephone Support, and Usual Care in Chronic Heart Failure management. Value Health. 2018;21(7):772–82. https://doi. org/10.1016/j.jval.2017.11.011
- Herman ML, Kane SV. Treatment nonadherence in inflammatory bowel Disease: identification, scope, and management strategies. Inflamm Bowel Dis. 2015;21(12):2979–84. https://doi.org/10.1097/MIB.00000000000581

- Costantino A, Noviello D, Mazza S, Berté R, Caprioli F, Vecchi M. Trust in telemedicine from IBD outpatients during the COVID-19 pandemic. Dig Liver Dis. 2021;53(3):291–4. https://doi.org/10.1016/j.dld.2020.10.035
- Chaet D, Clearfield R, Sabin JE, Skimming K, Council on Ethical and Judicial Affairs American Medical Association. Ethical practice in Telehealth and Telemedicine. J Gen Intern Med. 2017;32(10):1136–40. https://doi.org/10.1007/ s11606-017-4082-2
- Ekeland AG, Bowes A, Flottorp S. Effectiveness of telemedicine: a systematic review of reviews. Int J Med Inform. 2010;79(11):736–71. https://doi. org/10.1016/j.ijmedinf.2010.08.006
- 52. Yin AL, Hachuel D, Pollak JP, Scherl EJ, Estrin D. Digital Health Apps in the Clinical Care of Inflammatory Bowel Disease: scoping review. J Med Internet Res. 2019;21(8):e14630. https://doi.org/10.2196/14630
- 53. de Jong MJ, Boonen A, van der Meulen-de Jong AE, Romberg-Camps MJ, van Bodegraven AA, Mahmmod N, Markus T, Dijkstra G, Winkens B, van Tubergen A, Masclee A, Jonkers DM, Pierik MJ. Cost-effectiveness of Telemedicinedirected Specialized vs Standard Care for patients with inflammatory bowel Diseases in a Randomized Trial. Clin Gastroenterol Hepatol. 2020;18(8):1744– 52. https://doi.org/10.1016/j.cgh.2020.04.038
- Al-Ani AH, Prentice RE, Rentsch CA, Johnson D, Ardalan Z, Heerasing N, Garg M, Campbell S, Sasadeusz J, Macrae FA, Ng SC, Rubin DT, Christensen B. Review article: prevention, diagnosis and management of COVID-19 in the IBD patient. Aliment Pharmacol Ther. 2020;52(1):54–72. https://doi. org/10.1111/apt.15779
- Rubin DT, Feuerstein JD, Wang AY, Cohen RD. AGA Clinical Practice Update on Management of Inflammatory Bowel Disease during the COVID-19 pandemic: Expert Commentary. Gastroenterology. 2020;159(1):350–7. https://doi. org/10.1053/j.gastro.2020.04.012
- Sultan K, Mone A, Durbin L, Khuwaja S, Swaminath A. Review of inflammatory bowel Disease and COVID-19. World J Gastroenterol. 2020;26(37):5534–42. https://doi.org/10.3748/wjg.v26.i37.5534
- Bilgrami Z, Abutaleb A, Chudy-Onwugaje K, Langenberg P, Regueiro M, Schwartz DA, Tracy JK, Ghazi L, Patil SA, Quezada SM, Russman KM, Quinn CC, Jambaulikar G, Beaulieu DB, Horst S, Cross RK Jr. Effect of TELEmedicine for inflammatory bowel Disease on patient activation and self-efficacy. Dig Dis Sci. 2020;65(1):96–103. https://doi.org/10.1007/s10620-018-5433-5
- Quinn CC, Chard S, Roth EG, Eckert JK, Russman KM, Cross RK. The telemedicine for patients with inflammatory bowel Disease (TELE-IBD) clinical trial: qualitative Assessment of participants' perceptions. J Med Internet Res. 2019;21(6):e14165. https://doi.org/10.2196/14165
- Flamant M, Roblin X. Inflammatory bowel Disease: towards a personalized medicine. Th Adv Gastroenterol. 2018;11:1756283X17745029. https://doi.org/ 10.1177/1756283X17745029
- Lamb CA, Kennedy NA, Raine T, Hendy PA, Smith PJ, Limdi JK, Hayee B, Lomer MCE, Parkes GC, Selinger C, Barrett KJ, Davies RJ, Bennett C, Gittens S, Dunlop MG, Faiz O, Fraser A, Garrick V, Johnston PD, Parkes M, Sanderson J, Terry H, IBD guidelines eDelphi consensus group, Gaya DR, Iqbal TH, Taylor SA, Smith M, Brookes M, Hansen R, Hawthorne AB. British Society of Gastroenterology consensus guidelines on the management of inflammatory bowel Disease in adults. Gut. 2019;68(Suppl 3):1–s106. https://doi.org/10.1136/ gutjnl-2019-318484
- Cohen-Mekelburg S, Saini SD, Krein SL, Hofer TP, Wallace BI, Hollingsworth JM, Bynum JPW, Wiitala W, Burns J, Higgins PDR, Waljee AK. Association of Continuity of Care with outcomes in US Veterans with Inflammatory Bowel Disease. JAMA Netw Open. 2020;3(9):e2015899. https://doi.org/10.1001/ jamanetworkopen.2020.15899

# Publisher's Note

Springer Nature remains neutral with regard to jurisdictional claims in published maps and institutional affiliations.